#### Commerce Logistics Center

159 Commerce Logistics Drive, Commerce, GA 30529

937,440 SF Available Now

Price Weaver | +1 404 210 4981 pweaver@broadpoint-partners.com

**Hooper Wilkinson** | +1 850 694 4667 hwilkinson@broadpoint-partners.com

Ben Logue, SIOR | +1 404 877 9232 ben.logue@colliers.com



Leased by:

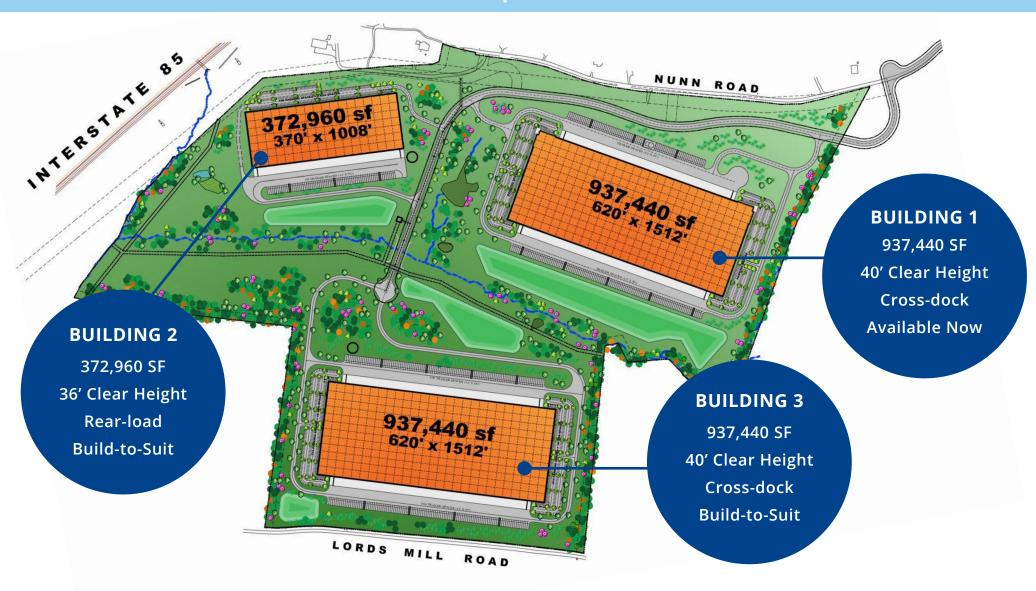




Building 1 Available Now Buildings 2 +3 Available for BTS

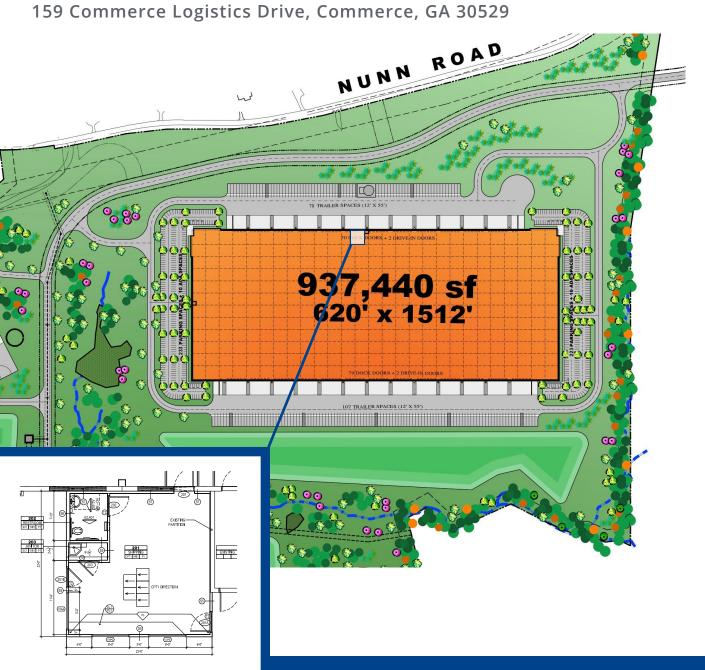


#### PARK PLAN 3 BUILDINGS | 2,247,840 TOTAL SF



Commerce Logistics Center is a master planned, class-A industrial park that can accommodate users in excess of 2M SF. The project is fully entitled with all necessary utilities readily available. The park offers users flexibility with planned spec buildings and BTS options throughout. With unrivaled proximity to I-85 (1/2 mile to full diamond interchange), Commerce Logistics Center is the premiere industrial park in north Atlanta.

# BUILDING 1 937,440 SF | AVAILABLE NOW



SPACE AVAILABLE	937,440 SF
OFFICE	529 SF shipping office + 3 remote warehouse restrooms
LIGHTING	LEDs at 20FC
CLEAR HEIGHT	40'
COLUMN SPACING	56'W x 50'D (60' speed bays)
BUILDING DIMENSIONS	620'D x 1,512'W
AUTO PARKING	476 Spaces
TRAILER PARKING	177 Spaces
SPRINKLERS	ESFR
WINDOWS	Clerestory
SLAB	8" Unreinforced
ROOF	60mil TPO Roof
DOCK DOORS	150 (9' x 10') equipped with 40,000lb mechanical pit levelers
DRIVE-IN DOORS	4 (14' x 16')
TRUCK COURT	190' Deep

Shipping Office | 529 SF

### BUILDING 1 937,440 SF | AVAILABLE NOW







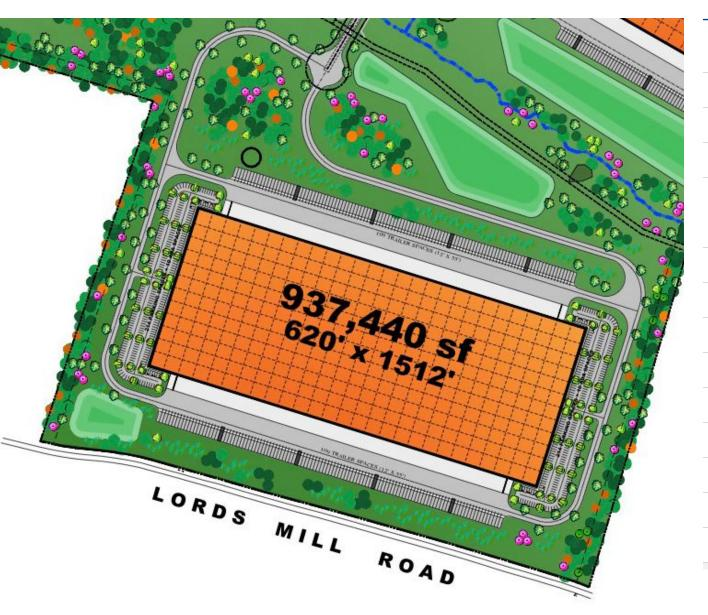


### BUILDING 2 372,960 SF PROPOSED | AVAILABLE FOR BTS



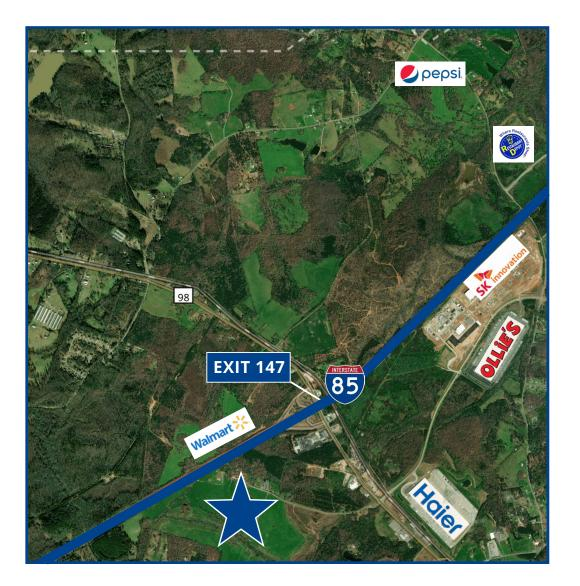
PROPOSED SPACE AVAILABLE	372,960 SF
OFFICE	BTS
CLEAR HEIGHT	36'
COLUMN SPACING	56'W x 50'D (60' speed bays)
PROPOSED BUILDING DIMENSIONS	370'D x 1,008'W
AUTO PARKING	196 Spaces
TRAILER PARKING	68 Spaces
SPRINKLERS	ESFR
WINDOWS	Clerestory
SLAB	8" Unreinforced
ROOF	60 MIL TPO ROOF
DOCK DOORS	TBD (9' x 10')
DRIVE-IN DOORS	TBD (14' x 16')
TRUCK COURT	190'

### BUILDING 3 937,440 SF PROPOSED | AVAILABLE FOR BTS

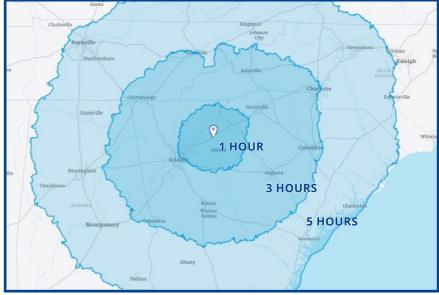


PROPOSED SPACE AVAILABLE	937,440 SF
OFFICE	BTS
CLEAR HEIGHT	40'
COLUMN SPACING	56'W x 50'D (60' speed bays)
PROPOSED BUILDING DIMENSIONS	620'D x 1,512'W
AUTO PARKING	448 Spaces
TRAILER PARKING	218 Spaces
SPRINKLERS	ESFR
WINDOWS	Clerestory
SLAB	8" Unreinforced
ROOF	60 MIL TPO ROOF
DOCK DOORS	151 (9' x 10')
DRIVE-IN DOORS	4 (14' × 16')
TRUCK COURT	190'

## PARK LOCATION







#### **DISTANCES**

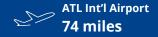














**Price Weaver** | +1 404 210 4981 pweaver@broadpoint-partners.com

**Hooper Wilkinson** | +1 850 694 4667 hwilkinson@broadpoint-partners.com

**Ben Logue, SIOR** | +1 404 877 9232 ben.logue@colliers.com

Developed by:



Leased by:





This document has been prepared by Colliers International for advertising and general information only. Colliers International makes no guarantees, representations or warranties of any kind, expressed or implied, regarding the information including, but not limited to, warranties of content, accuracy and reliability. Any interested party should undertake their own inquiries as to the accuracy of the information. Colliers International excludes unequivocally all inferred or implied terms, conditions and warranties arising out of this document and excludes all liability for loss and damages arising there from. This publication is the copyrighted property of Colliers International and/or its licensor(s). @2025. All rights reserved.